



Nothing can be created, neither destroyed, but all can change form: this is a natural rule we want to follow in order to minimize the impact our waste have on the environment.

RECYCLING: OUR CHOICE

PP

Not only we transform our ideas into innovative and succesful products, but also we study and select the right materials to guarantee high quality and respect of the environment. Polypropylene (PP) is a recyclable material that can be obtained also

from the regeneration of plastic waste. Strong and solid, it can easily resist to high breaking loads and abrasions, it guarantees a very effective thermal insulation and resistance to the atmospheric agents.

Geoplast S.p.A. in Green Building Council Italy, The Network of Eco-friendly building.





THE SOLUTION

BIOMODULO is a disposable formwork, created with 100% regenerated PP, that allows the easy realization of perforated and self-supporting floorings for air diffusion in biostabilization systems or within the filtration material to remove the unpleasant odours. BIOMODULO, patented by Geoplast, is provided with 4 nozzles with formwork which are available with 2 different heights, depending on the slab's thickness. The nozzles are then

closed with caps during the pouring stage. They were designed with an ideal diameter to guarantee a uniform air diffusion all over the flooring, on the basis of the payloads that are generally used in this type of installations. The concrete flooring made with BIOMODULO, resists to the continuous transit of heavy vehicles that can generally be found in the installations for the aerobic treatment of solid wastes.

- INSTALLATIONS FOR AEROBIC TREATMENT OF SOLID WASTES
- **BIO-FILTERS**





Disposable formwork for the creation of perforated and self-supporting floorings for bio-filters and siystems for the aerobic treatment of solid wastes

easy

BIOMODULO is very easy and intuitive to install, differently from the other traditional systems

quick

The lightness and the use of compensation accessories guarantee a quick implementation of the system

ventilation

Thanks to the holes and to the nozzles conformation, a uniform distribution of the air all over the surface, is possible

resistant

BIOMODULO flooring guarantees the transit of heavy vehicles for loading and unloading operations



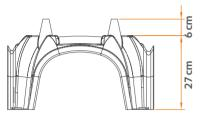
inspectable

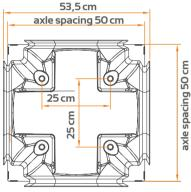
Thanks to BIOMODULO structure, inspection and system mantainance are facilitated

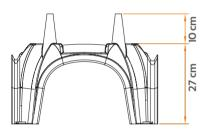
effective

Thanks to an optmized efficiency of the process, the quality of the material is better than the other systems with the same characteristics

BIOMODULO TECHNICAL DATA







Real size (cm)
nozzles height (cm)
free span height (cm)
free span lenght (cm)
pipe max. ø (1) (mm)
2 pipes max. ø (2) (mm)
Material
level filling concr. (m³m²)
Weight (kg)
Packaging Size (cm)
N° pcs. per pallet

m² per pallet

nozzles base ø (mm) air outlet holes ø (mm)



BIOMODULO H6

50 x 50 x 33
6
21
34
200
160
PP
0,10
1,65
103 x 103 x 245
300
75
45
16,5



BIOMODULO H10

50 x 50 x 37	
10	
21	
34	
200	
160	
PP	
0,14	
1,65	
103 x 103 x 255	
300	
75	
45	
16,5	



BIOMODULO H6

10.000 12.000 6 10 5,66 25 0,49 ø 6-8/20x20



BIOMODULO H10

15.000 12.000 10 10 6,88 25 1,18 ø 10/20x20

LOAD WITH HEAVY VEHICLES

Distributed overload (kg/m²)
Concentrated overload. 40x40 cm (kg)
Hood thickness (cm)
Weak concrete thickness (cm)
Weak concrete pression (kg/cm²)
Gravel thickness (cm)
Ground pression(kg/cm²)
Type of mesh

BIOMODULO SPECIFICAND ACCESSORIES





1 NOZZLE: truncated cone shaped, allows the air outlet speed to be optimal, in order to avoid clogging issues which are linked to the presence of leachate in the waste.



2 GEOBLOCK: is an adjustable extension which compensates the distance between the crawl space and the wall and avoids BIOMODULO cutting.



3 FERMAGETTO: is a side compensation element, which is placed near the side walls to close the crawl space. It avoid the concrete penetration during the pour.

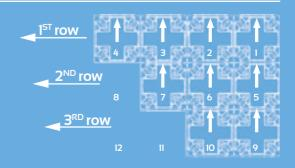


4 CAPS: are required to close the nozzles during the pouring stage and to avoid the concrete penetration into the crawl space. Once the slab is created, they are removed in order to obtain the holes from where the air is going to escape.

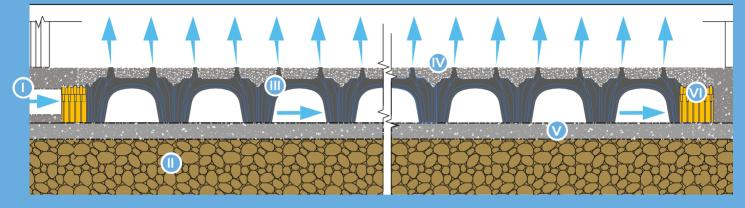
INSTALLATION

BIOMODULO installation should be performed from right to left and from bottom to top, following the scheme on the side. The product

is provided with direction arrows which should face the top, in order to follow the right installation.



BIOMODULO PLACE ON-SITE



I - AIR INLET PIPE II - GRAVEL III - BIOMODULO

IV - REINFORCED CONCRETE POUR V - WEAK CONCRETE VI - GEOBLOCK



① SUBFLOOR CREATION

Creation of the supporting subfloor. A layer of rolling gravel (25cm), weak concrete (10cm) and a insulating layer made of HDPE (required in the composting system), are recommended.



② BIOMODULO INSTALLATION

Manual installation of BIOMODULO and of the compensation system Geoblock and Fermagetto. Then, creation of the inspection channels with Geoblock.



③WELDED MESH INSTALLATION

Place of the sector welded mesh.



4 CONCRETE POUR

Concrete filling pour, strength class Rck'= 250 kg/cm² and consistency class S4. Subsequent pour vibration.



⑤ POUR SMOOTHING

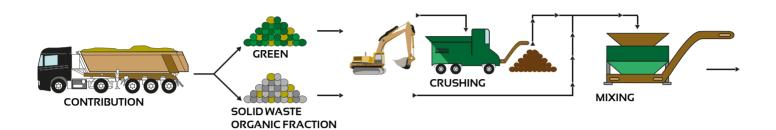
Pour smoothing, in order to create a uniform layer.



©CAPSREMOVAL

Removal of the nozzles closure caps, to allow the inlet air passage.

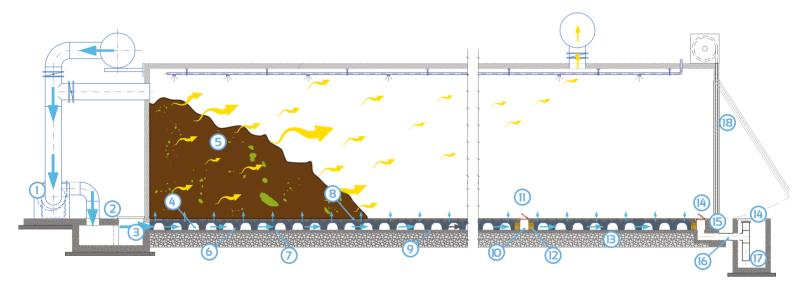
BIOMODULO AEROBIC



PROCESS DESCRIPTION

AEROBIC STABILISATION, also known as composting (if the final product is intended to be used in agronomy), is an organic degradation process of the substances that can

be found in the waste. The process is carried out by aerobic and thermophilic micro-organisms. Blowing the air in the pile of waste, the bacterial activity is stimulated. The heat developes, in order to acelerate the degradation process and obtain a biological stable and sanitised final product with a low water content.



- 1- VENT
- 2- PIPE INSPECTION
- 3- AIR INLET HOLE
- 4- AIR TRANSIT HOLES
- 5- MATERIAL
- 6-BIOMODULO
- 7- SHEATH IN HDPE
- 8- CONCRETE POUR
- 9- WEAK CONCRETE
- 10- INSPECTION CHANNEL
- 11-WALKABLE GRID
- 12-GEOBLOCK (OPENED

ENDS)

- 13-GRAVEL
- **14-INSPECTION**
- 15- CONCRETE KERBS
- 16- PVC PIPES
- 17- PERCOLATE DRAINING

THE PROCESS TAKES PLACE IN 2 DIFFERENT STAGES:

ACTIVE FERMENTATION

This process is characterised by an intensive bacterial activity, with a quick degradation of the substances in the waste.

MATURATION

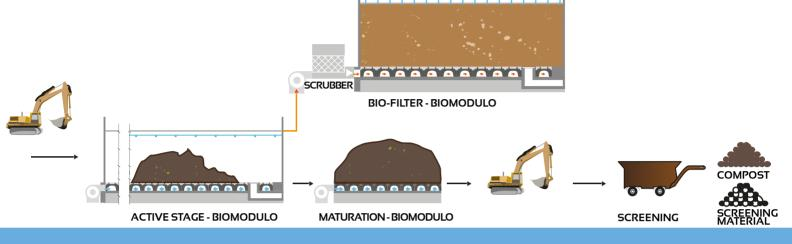
In this process the slowest reactions are developed until the organic substance is stabilised. During both stages, BIOMODULO guarantees

a uniform diffusion of the air within the waste, reaching an optimal stabilisation level.

18- GATE

www.geoplast.it

STABILISATION



INSTALLATIONS









BIOMODULO can be used in two types of aerobic stabilisation systems, in order to create perforated floorings:

- BASINS: areas of the warehouse where the waste is storaged in heaps and the ventilation comes both from the flooring and from a periodic mechanic treatment. The aim is to obtain a uniform oxygenetation of the waste
- BIOCELLS: closed-tunnel systems where the air comes from the flooring, but the mechanic treatment of the waste is not provided. During the process, the main parameters are checked (humidity, temperature ecc.).



Optimal treatment of organic waste

BIOMODULO allows the creation of a perforated flooring, with a uniform distribution of the holes all over the surface. This facilitates a uniform diffusion of the air within the waste, in order to optimize the process and optain an high quality

final product. BIOMODULO structure has an high resistance to loads, allowing the transit of the machinery for the load and unload of the material or for the waste mechanic treatment.

Uniform air diffusion
Quick and easy installation
High resistance to loads



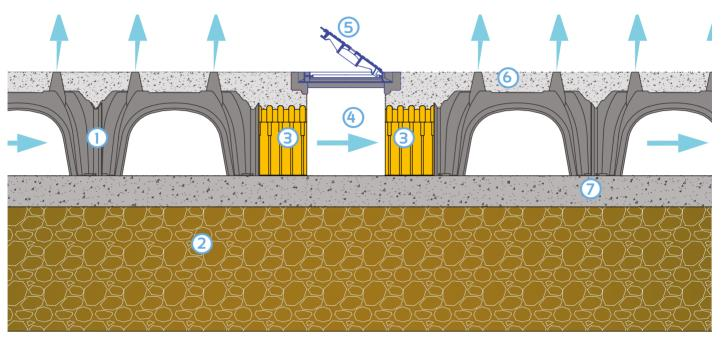








GEOBLOCK



- 1- BIOMODULO
- 2-GRAVEL
- 3- GEOBLOCK CUT AT THE EDGES
- **4-INSPECTION CHANNEL**

- 5- SORTING GRID OR MANHOLE COVER
- **6- CONCRETE POUR**
- **7-WEAK CONCRETE**

ADVANTAGES IN USING GEOBLOCK



COMPENSATION BETWEEN THE CRAWL SPACE AND THE PERIMETRAL WALL

The formwork cut is avoided (no waste of material)

- The system is adapted to the bio-filter and biocell sizes
- · The installation times decrease



INSERTION OF THE SUPPLY PIPES
GEOBLOCK has to be cut at the edges

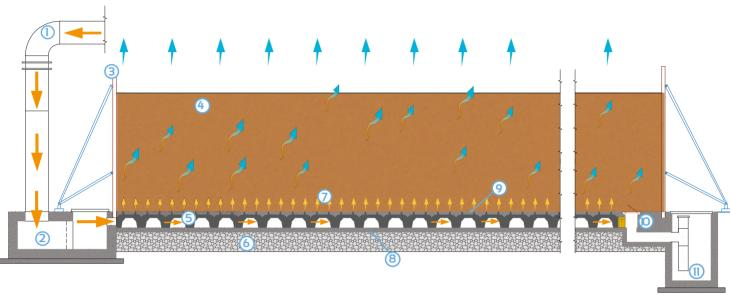
in order to facilitate the insertion of the supply pipes into the structure and avoid discontinuities during the pour of the flooring.



CREATION OF INSPECTION CHANNELS

GEOBLOCK is ideal to create inspection channels easily and quickly, to check the air diffusion system. The crawl space stops near the channels, avoiding the concrete penetration during the pouring stage. Moreover, it allows the realization of a support for the grids and the manhole covers that are placed over these structures.

BIOMODULO BIO-FILTRATION



- 1- WASTE AIR INLET PIPE
- 2- AIR DISTRIBUTION CHANNEL
- 3- CONTAINING WALLS
- 4- FILTRATION MATERIAL
- 5-BIOMODULO
- 6- GRAVEL
- 7- AIR IMMISSION HOLES
- 8-WEAK CONCRETE

- 9-CONCRETE SLAB
- 10-INSPECTION AREA
- 11- LEACHATE COLLECTION

PROCESS DESCRIPTION

BIOFILTRATION is a biological process to reduce the pollutants that can be found in the waste air. This process exploits the action of the microorganisms (bacteria, yeasts, moulds) to remove the foulsmelling substances. These organisms degrade the foul-smelling substances turining them into odourless compounds (CO₂ and water). The BIO-FILTER is a sys-

tem provided with a perforated flooring, where the air is inserted to be purified and divided into side walls made of metal (steel or alluminium), plastic materials or concrete. The filtration material is then placed over the flooring. It can be of different types (wood chips, plastic elements, peat, ecc.). The waste air is sucked from the rooms and inserted in the BIO-FILTER.

It passes through the filtration material where it is purified and re-introduced in the environment. The system is valid to purify the air in warehouses or in industrial installations that generate unpleasant odours, like composting systems or food industries.







Effective elimination

of unpleasant odours

BIOMODULO allows the cration of the perforated floorings that insert the air in the bio-filter. The system can be used with any type of structure (steel or concrete) and can be adapt to the shape of the tank using Geoblock accessories and Fermagetto. The regular distribution of the holes allows the uniform diffusion of air within

the filtration material where the purification takes place, increasing the process efficiency. BIOMODULO structure is completely transitable, in order to facilitate the periodic replacement of the filtration material.

Optimal air diffusion

Easy to install


Resistant to loads





www.geoplast.it











GEOPLAST S.p.A.

35010 Grantorto PD - Italia - Via Martiri della Libertà, 6/8 tel +39 049 9490289 - fax +39 049 9494028 e-mail: geoplast@geoplast.it - www.geoplast.it





f facebook

:000 - 10/2014